Q7 Quick Turn[™] Thin Wall **Carriers**

Closet Carriers That Get the Job Done, Quick.

Personalized Assembly Options & Easier Jobsite Adjustability

3/8" threaded bosses

Accommodate fabricated flush valve supports independent of the carrier studs

Pre-Fab benefits

Easy mount holes for angle iron or Unistrut rails

Same size (15/16") bolt head

Adjust with the same size socket

Uprights

Fully adjust from the front of the faceplate

Incremental Heights

Higher strength legs with cast in height markings for quick vertical adjustment(s)

Narrow Chase Fitting

4" (STD) or 3" Specified narrow chase fitting w/o rear anchor

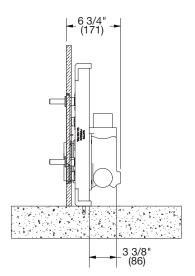
*Also available in threaded faceplate





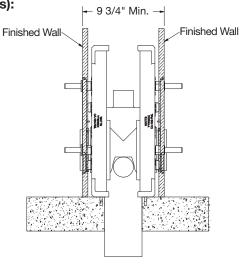
QT-141 (Vertical) Min. Wall Depth(s):

4" Fitting: 7-1/2" 3" Fitting: 5-5/8"



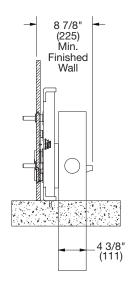
QT-141-D (Vertical) Min. Wall Depth(s):

4" Fitting: 7-3/8"



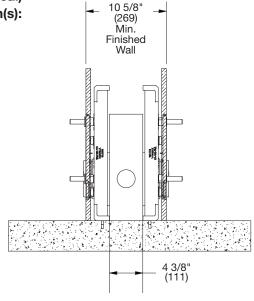
QT-151 (Vertical) Min. Wall Depth(s):

4" Fitting: 7-3/4"



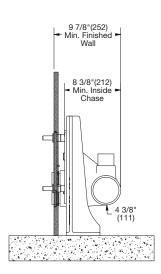
QT-151-D (Vertical) Min. Wall Depth(s):

4" Fitting: 8-3/8"



QT-161 (Horizontal) Min. Wall Depth(s):

4" Fitting: 8-3/8" 3" Fitting: 7-1/2"





USA: T: (800) 338-2581 • Watts.com
Canada: T: (888) 208-8927 • Watts.ca